Clock

Park Light ver. 1

Ball Light

# N HANDCRAFTED SCALE LIGHTING SYSTEM

### 1st QUARTER 2013 ARRIVAL

Light up your layout with brand new scale lighting from Atlas! Offered in both HO & N scales, these handcrafted street lamps make illuminating your layout quick and simple!

Road Name/Road Numbers	Item #	MSRP
New!		
Clock	60 000 062	26.95
Park Light ver. 1	60 000 063	25.95
Ball Light	60 000 064	25.95
Park Light ver. 2	60 000 065	25.95
Street Light	60 000 066	25.95
Highway Light ver. 1	60 000 067	26.95
Curved Light ver.1	60 000 069	25.95
Curved Light ver.2	60 000 070	25.95

#### FEATURES:

- LED light source = longer life
- Brass construction
- Prototypical size for N scale model railroad layouts
- Quick fit base removes the need for gluing, nailing and screwing - Just "Drill and Drop"
- Lights come with quick connection plug in wire harness. Connects directly to power source. Resistors included.
- Light can be removed from mounting base and replaced with different style to change the look of any street or highway on your layout.



Street Light

Park Light ver. 2

www.atlasrr.com/Trackmisc/honstreetlights.htm

n

Curved Light ver. 1

C (6)

Curved Light ver. 2

Chief)

Highway Light ver. 1

Light

### N SCALE LOCOMOTIVES

# **GP38-2 LOCOMOTIVE** MASTER

#### **JANUARY 2013 ANNOUNCEMENT**

The Dash 2 locomotive series, unveiled by EMD in 1972, featured significant changes, such as a solid-state, modular electrical control system and improved engine components designed to increase traction and reduce exhaust emissions. A reliable work-horse, the GP38-2 remains one of the most successful locomotives ever built. Most are still in service today.

#### Road Name/Road Numbers Standard Item # DCC Item # NCE Decoder (DCC models only) Golden-white LEDs 47600 Undecorated w/o DB • Painted safety rails • Directional lighting Undecorated w/DB 47601 Blackened metal wheels Scale Speed<sup>™</sup> motor Undecorated w/ Extended Range DB 47602 • Factory-installed AccuMate® magnetic knuckle couplers **New Paint Schemes** • Separately-applied coupler cut levers Canadian Pacific 4508, 4510, 4511 40 000 605-40 000 607 40 000 628-40 000 630 40 000 631-40 000 633 Detroit, Toledo & Ironton 220, 223, 225 40 000 608-40 000 610 ADDITIONAL FEATURES: Elgin, Joliet & Eastern 700, 701, 702 40 000 611-40 000 613 40 000 634-40 000 636 • Non-Dynamic, Dynamic, and Extended Range Dynamic Brakes Guilford (B&M) 205, 207, 211 40 000 614-40 000 616 40 000 637-40 000 639 used where appropriate Illinois Central Gulf 9609, 9616, 9636 40 000 617-40 000 619 40 000 640-40 000 642 • Pilot: With or without Snow Plow Kansas City Southern 4017, 4018, 4020 40 000 620-40 000 622 40 000 643-40 000 645 Low short hood versions available Southern Pacific 4850, 4859, 4863 40 000 623-40 000 625 40 000 646-40 000 648 St. Lawrence & Hudson 7306, 7308 40 000 626-40 000 627 40 000 649-40 000 650 **MSRP:** \$119.95 \$154.95 3RD Detroit, Toledo & Ironton **Canadian Pacific**

Elgin, Joliet & Eastern Guilford (B&M) Illinois Central Gulf Kansas City Southern

Southern Pacific



FEATURES:

# MASTER U23B LOCOMOTIVE

#### FEBRUARY 2013 ANNOUNCEMENT

Powered by a V12 FDL prime mover, the 2250 h.p. U23B was GE's intermediate-sized four-axle road-switcher of the late 1960s through the mid 1970s. The U23B's direct competitor during this period was the very successful EMD GP38. In 10 years of production, from 1968 through 1977, a total of 481 units were produced, making this the second best seller of GE's "Universal Series" locomotives. The first units were delivered to the Delaware & Hudson in August and September 1968. CSX predecessors Chesapeake & Ohio and Louisville & Nashville had a combined fleet of 120 units, giving CSX one of the larger active fleets in later years. Penn Central, Santa Fe and Missouri Pacific also purchased sizeable fleets of U23Bs.

#### FEATURES:

- Operational low nose headlight (used where appropriate)
- Both DCC ready and DCC equipped versions
- NCE Decoder (DCC models only)
- Separate coupler cut lever
- Cab with 4 or 2 side windows (as appropriate per road name)
- Directional lighting
- Golden white LEDs
- Painted safety rails
- Blackened metal wheels
- Dual flywheel equipped 5-pole skewed armature motor with a low friction mechanism
- Factory-installed AccuMate® magnetic knuckle couplers!
- \*CSX Licensed Product (Models from previous runs shown)

Road Name/Road Numbers	Standard Item #	DCC Item #
Undecorated w/o Low Nose HL, AAR-B Trucks	45900	
Undecorated w/o Low Nose HL, FB-2 Trucks	45901	
Undecorated w/ Low Nose HL, FB-2 Trucks	45902	
New Road Numbers		
Chessie System* 2303, 2308, 2323	40 000 651-40 000 653	40 000 672-40 000 674
Delaware & Hudson 2307, 2309, 2304	40 000 654-40 000 656	40 000 675-40 000 677
Lehigh Valley 503, 507, 509	40 000 660-40 000 662	40 000 681-40 000 683
Santa Fe 6319, 6337, 6342	40 000 666-40 000 668	40 000 687-40 000 689
Western Pacific 2254, 2256, 2261	40 000 669-40 000 671	40 000 690-40 000 692
New Paint Schemes		
Family Lines (SBD)* 2712, 2736, 2745	40 000 657-40 000 659	40 000 678-40 000 680
Penn Eastern 2202, 2204, 2206	40 000 663-40 000 665	40 000 684-40 000 686
Undecorated MSRP:	ТВА	ТВА
MSRP:	TBA	TBA



## **N SCALE LOCOMOTIVES**

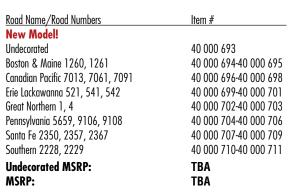
# S-2 LOCOMOTIVE MASTER

### MARCH 2013 ANNOUNCEMENT

Built by the American Locomotive Company (Alco) the low-hood S-2 was introduced in 1940 to replace Alco's earlier high-hood switchers. The 1000 horsepower S-2 was a turbocharged version of the S-1. There were 1,502 S-2s sold to North American Railroads. The versatility of the S-2s was evidenced by their service on mainline, shortline and industrial railroads.

#### FEATURES:

- Scaled from actual prototype measurements
- Option for horizontal or vertical radiator shutters
- Fine scale handrails
- Separately-applied coupler cut levers, air hoses, piping, etc.
- Directional LED lighting (includes cab rear headlight)
- Die-cast hood & chassis for improved pulling performance
- Digital-ready chassis
- Dual-flywheels for maximum performance at all speeds
- Factory-equipped with AccuMate® knuckle couplers
- Exceptional painting and printing






Canadian Pacific



Great Northern








Southern



QUARTER

Boston & Maine





Pennsylvania

## MASTER 40' WOOD REEFER

#### FEBRUARY 2013 ANNOUNCEMENT

This highly detailed model is based on the 40' wood refrigerator cars built by Pullman for the Northern Refrigerator Car Co. in 1930. With its rooftop ice hatches, USRA-style fish belly underframe and vertical brake shaft, it is representative of the thousands of similar cars that were built during the "Billboard" era of American railroads.

Road Name/Road Numbers	Item #
Undecorated	41400
New Paint Schemes	
Erie 62200, 62206	50 001 260-50 001 261
Horvitz Brothers 14403, 14404	50 001 262-50 001 263
Mexene 424, 426	50 001 264-50 001 265
Nucoa Products 40679, 40680	50 001 266-50 001 267
Phenix Cheese (URTX) 23237, 23238	50 001 268-50 001 269
St. Louis Refrigerator Company 4123, 4136	50 001 270-50 001 271
Undecorated MSRP:	ТВА
MSRP:	TBA

#### FEATURES:

- Accurate painting and printing including door hinges, ladders, grab irons and end straps
- Opening roof hatches
- Realistic handle and latch detail
- Wood grain finish detail on carbody
- Ready-to-run
- 40-ton friction bearing trucks with AccuMate® couplers

(O scale models shown)











Mexene



# **USRA SINGLE SHEATHED BOX CAR** master

### MARCH 2013 ANNOUNCEMENT

Andrews trucks
 AccuMate<sup>®</sup> couplers

Brake detail

Atlas' N Scale USRA Single Sheathed Box Car is modeled after the 50-ton outside braced boxcar designed by the United States Railway Administration during World War I. These cars quickly became a common sight on railroads from coast to coast.


#### FEATURES:

- Opening Door
- Ready-to-run

\*CSX Licensed Product

- Accurate painting and printing
- Highly detailed body
- Simulated wood or steel door as per the prototype
- Different rib ends (7-8 or 5-5-5) as per the prototype
- Undecorated cars come with both simulated wood or steel doors

Road Name/Road Numbers	Item #
Undecorated 7-8 Rib End	41700
Undecorated 5-5-5 Rib End	41701
New Paint Schemes	
Atlantic Coast Line 48514, 48558	50 001 246-50 001 2
Burlington Route (FW&D) 7223, 7231	50 001 248-50 001 2
Columbia, Newberry & Laurens 2502, 2508	50 001 250-50 001 2
Erie 92522, 92558	50 001 252-50 001 2
Milwaukee Road 701006, 701055	50 001 254-50 001 2
M-K-T 95271, 95307	50 001 256-50 001 2
Western Maryland* 26412, 26524	50 001 258-50 001 2
Undecorated MSRP:	TBA
MSRP:	TBA



www.atlasrr.com/NFreight/nusrassboxcar6.htm

## MASTER 50' PRECISION DESIGN BOX CAR

### **MARCH 2013 ANNOUNCEMENT**

Built by ACF in the late 1960's and early 1970's, this ready-to-run model comes in both smooth side and rib side versions as per the prototype.

Road Name/Road Numbers	Item #	FEATURES:
Undecorated	50 001 284	<ul> <li>Prototypically detailed body with realistic ladders, brake wheel and see-through</li> </ul>
New Paint Schemes		end crossover walkway
Atlantic and Western 8093, 8104	50 001 285-50 001 286	• Detailed die-cast metal underframe
Canadian National 416133, 416137	50 001 287-50 001 288	• Separate brake system
Canadian National (GTW) 517966, 517987	50 001 289-50 001 290	• Air reservoir
Conrail 208092, 208098	50 001 291-50 001 292	
New Road Numbers		• 70-ton roller-bearing trucks
BNSF 722771, 722818	50 001 293-50 001 294	Accurate painting and printing      Accurate painting      Accu
Chicago North Western 155189, 155193	50 001 295-50 001 296	(Models shown from previous runs)
Undecorated MSRP:	ТВА	
MSRP:	TBA	
		ăġ₽₽₽ġ₽₽₽ġ₽₽₽₽ġ₽₽₽₽ġ₽₽₽₽ġ
		<u>,                                    </u>



## **C&O CABOOSE** TRAINMAN®

ESTIMATED

ARRIVAL

**2ND QUARTER** 

2013

#### **JANUARY 2013 ANNOUNCEMENT**

The first all-steel cabooses built for the Chesapeake & Ohio Railroad were produced in 1937 by the Magor Car Corporation in Clifton, N.J. Magor, along with St. Louis Car Company and ACF, ultimately built a total of 350 cabooses for the C&O using a similar design. The last were produced in 1949. Through subsequent rebuilding and modernization, many remained in service through the end of regular caboose usage in the 1980s. Cabooses of a similar design were also built for Pere Marquette, Missouri Pacific and Chicago & Eastern Illinois.

#### FEATURES:

- Crisply molded body detail
- Weighted, detailed underframe

\*CSX Licensed Product (HO models shown)

- Equipped with AccuMate<sup>®</sup> knuckle couplers
- Window glazing



**Undecorated MSRP:** MSRP:

\$13.95 \$18.95

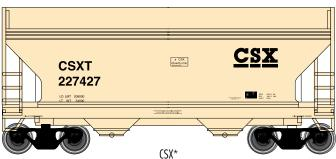


www.atlastrainman.com/NFreight/tmncaboose.htm

## TRAINMAN® 2-BAY CENTERFLOW HOPPER

### **JANUARY 2013 ANNOUNCEMENT**

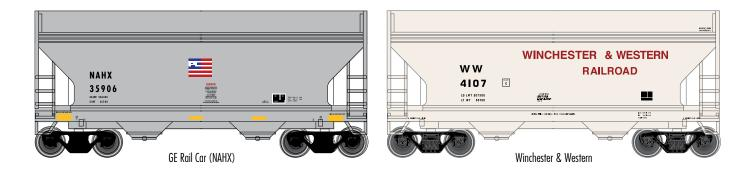
Road Name/Road Numbers Undecorated New Road Numbers ACFX 44682, 44694 CSX* 227427, 227430 Southern Pacific 490242, 490373 New Paint Schemes Conrail 876322, 876399 GE Rail Car (NAHX) 35906, 35909 Winchester & Western 4101, 4107 Undecorated MSRP: MSRP:	Item #           50 001 297           50 001 298-50 001 299           50 001 302-50 001 303           50 001 302-50 001 303           50 001 300-50 001 301           50 001 300-50 001 301           50 001 304-50 001 305           50 001 308-50 001 309           \$11.95           \$14.95	FEATURES: • AccuMate® couplers • Accurate painting and printing *CSX Licensed Product
ACFX 44682 CALL BROWN TO PROVIDE NOT THE SAME AND MENTION ACCESSION OF THE SAME AND MENTION OF THE SAM		CSXT 227427



ESTIMATED ARRIVAL 2ND QUARTER 2013







# **40' DOUBLE DOOR BOX CAR TRAINMAN®**

#### FEBRUARY 2013 ANNOUNCEMENT



www.atlastrainman.com/NFreight/tmn40ddboxcar.htm

## MASTER 4-4-0 LOCOMOTIVE

### 1st QUARTER 2013 ARRIVAL



## **N SCALE LOCOMOTIVES**

# **GP38/40 LOCOMOTIVE** MASTER

### 1st QUARTER 2013 ARRIVAL

FEATURES:	Road Name/Road Numbers	Standard Item #	DCC Item #
• NCE Decoder (DCC models only)     • Directional lighting     • Walkway safety tread	N GP38 Low Nose Locomotive Undecorated w/o DB Undecorated w/ DB New Point Schemes	49800 49801	
<ul> <li>Blackened metal wheels</li> <li>Scale Speed<sup>™</sup> motor</li> <li>Factory-equipped with AccuMate<sup>®</sup> knuckle couplers</li> <li>Dynamic brakes (as appropriate by railroad)</li> <li>Golden-white LEDs</li> </ul>	Ann Arbor 7771, 7791, 7802 BNSF 2043, 2044 BNSF "Patch" 2223, 2235 HLCX 3618, 3626	40 000 364-40 000 366 40 000 367-40 000 368 40 000 369-40 000 370 40 000 371-40 000 372	40 000 389-40 000 390 40 000 391-40 000 392 40 000 393-40 000 394 40 000 395-40 000 396
<ul> <li>Golden-wine LEDS</li> <li>+w/o dynamic brakes</li> <li>Silent Running<sup>™</sup> Drive is a registered trademark of NCE</li> <li>Corporation</li> </ul>	MKT+ 300, 302, 303 New Haven 253, 257 N GP40 Locomotive Undecorated w/o DB	40 000 373-40 000 375 40 000 376-40 000 377 48500	40 000 397-40 000 398 40 000 399-40 000 400
245 EX 220	Undecorated w/ DB New Paint Schemes Kansas City Southern (GP-22ECO)	48501 40 000 378-40 000 380	40 000 401-40 000 402
2822 KA SUS 211Y FOUT EN	2810, 2813, 2820 Missouri Pacific+ 616, 631 Providence & Worcester 3001, 3002, 3003 Union Pacific 677, 683 Western Pacific 3532	40 000 381-40 000 382 40 000 383-40 000 385 40 000 386-40 000 387 40 000 388	40 000 403-40 000 404 40 000 405-40 000 406 40 000 407-40 000 408 40 000 409
Kansas City Southern	MSRP:	\$119.95	\$154.95







Western Pacific

## N SCALE LOCOMOTIVES

# MASTER SD60/60M LOCOMO

### 1st QUARTER 2013 ARRIVAL

Road Name/Road Numbers	Standard Item #	DCC Item #
Undecorated	49000	
New Paint Schemes		
CEFX Leasing 6012, 6016	49054-49055	49139-49140
CSX* (Blue/Yellow "YN-3") 8707, 8715, 8717	49056-49058	49141-49142
Indiana Railroad 6004, 6006, 6009	49059-49061	49143-49144
Norfolk Southern 6574, 6607, 6666	49062-49064	49145-49146
Panama Canal Railways 1870, 1871	49065-49066	49147-49148
Union Pacific 5949, 5985, 5991	49070-49072	49151-49152
New Road Numbers		
Soo Line 6013, 6025, 6039	49067-49069	49149-49150
Oakway Leasing 9000, 9042	49073-49074	49153-49154
Susquehanna 3808, 3810	49075-49076	49155-49156
Canadian Pacific 6240, 6241, 6250	49077-49079	49157-49158
MSRP:	\$129.95	\$169.95

#### FEATURES:

- Directional lighting Blackened wheels
- Slower speed motor for closer to scale speeds
- AccuMate<sup>®</sup> magnetic knuckle couplers
- Separate plow and winterization hatch that can be installed by the modeler
- Golden-White LEDs
- NCE Decoder (DCC models only)

\*CSX Licensed Product





Susquehanna

Canadian Pacific

# **55 TON FISHBELLY COAL HOPPER MASTER**

### 1st QUARTER 2013 ARRIVAL


#### FEATURES:

- Prototypical painting and lettering
- Die-cast underframe and slope sheets
- Friction-bearing trucks with AccuMate<sup>®</sup> operating knuckle couplers
- Plastic body with removable coal load
- Flat or peaked ends as per the prototype

\*CSX Licensed Product



Road Name/Road Numbers	Item #
N 55 Ton Fishbelly Hopper - Peaked End	
Undecorated - Peaked End	41000
New Road Numbers	
Norfolk Southern 9002, 9005, 9014	41334-41336
Norfolk & Western 38058, 38160, 38292	41337-41339
N 55 Ton Fishbelly Hopper - Flat End	
Undecorated - Flat End	41100
New Road Numbers	
Chesapeake & Ohio* 300400, 300432, 300449	41340-41342
Lehigh Valley 25052, 25099, 25200	41343-41345
Reading 80003, 80010, 80024	41346-41348
Western Maryland* 11870, 11899, 11917	41349-41351
Undecorated MSRP: MSRP:	\$14.95 \$17.95



# MASTER EVANS 52' 6" GONDOLA

### 1st QUARTER 2013 ARRIVAL

Road Name/Road Numbers	Item #
Undecorated	45500
New Paint Schemes	
Brandywine Valley RR 5526, 5573, 5580	50 000 543-50 000 545
Chicago & North Western 340001, 340202, 340153	50 000 546-50 000 548
Genesee and Wyoming 4126, 4128, 4133	50 000 549-50 000 551
Indiana Harbor Belt 46760, 46767, 46771	50 000 552-50 000 554
New Jersey Transit 9412, 9415	50 000 555-50 000 556
Jersey Central 9410	50 000 557
Missouri-Kansas-Texas 40227, 40417, 40478	50 000 558-50 000 560
U.S. Railway Equipment 40228, 40418, 40499	50 000 561-50 000 563
Wisconsin Central 6304, 6314, 6316	50 000 564-50 000 566
Undecorated MSRP:	\$13.95
MSRP:	\$18.95

#### FEATURES:

- True scale dimensions with accurate detail
- Separately applied end and side ladders
- 100 Ton roller-bearing trucks with offset shank AccuMate® couplers
- Die-cast under frame





And a start of the second s

Genesee and Wyoming

# 23,500 GALLON TANK CAR MASTER

### 1st QUARTER 2013 ARRIVAL

#### FEATURES:

- Separately molded brake line plumbing
- Ultra-thin handrails
- Tank fittings and safety placards
- 100-ton roller-bearing trucks
- Brake wheel chain detail
- Accurate painting and lettering
- Factory-installed AccuMate® magnetic knuckle couplers

	U	LTRA	-
	1	<b>THIN</b>	
Η	AN	IDR/	AILS!

Road Name/Road Numbers	Item #
Undecorated	30700
New Paint Schemes	
Ennar Latex 89969, 89970, 89971, 89972	50 001 108-50 001 111
Exxon 405137, 405168, 405170, 405178	50 001 112-50 001 115
Invista 207320, 207323, 207330, 207377	50 001 116-50 001 119
J&J Railcar Leasing 198192, 198199, 198226, 198289	50 001 120-50 001 123
Southern Rail Associates 23931, 23935, 23942, 23947	50 001 124-50 001 127
Undecorated MSRP:	\$19.95
MSRP.	\$24 95



# MASTER 17,600 GALLON CORN SYRUP TANK CAR

### 1st QUARTER 2013 ARRIVAL



## **70 TON ORE CAR TRAINMAN®**

### 1st QUARTER 2013 ARRIVAL

#### FEATURES:

- Ready-to-run
- AccuMate® couplers
- Accurate painting and printing
- Free-rolling trucks with brown plastic wheels
- Full rivet detail



Item #
3200
40967-40969
40970-40972
40973-40975
40976-40979
40980-40982
40983-40985
\$10.95 \$13.95



**Burlington Northern** 

Great Northern

Lake Superior & Ishpeming









# TRAINMAN® 40' PLUG DOOR BOX CAR

### 1st QUARTER 2013 ARRIVAL

Road Name/Road Numbers	Item #
Undecorated	3300
New Paint Schemes	
Dairy Shippers Despatch 2023, 2033	50 001 084-50 001 085
American Colloid — Bicentennial 7290, 7292	50 001 086-50 001 087
Jersey Central 1438, 1499	50 001 088-50 001 089
Northern Pacific 98513, 98516	50 001 090-50 001 091
Canadian National 290474, 290479	50 001 092-50 001 093
Chicago & North Western 88300, 88302	50 001 094-50 001 095
Undecorated MSRP:	\$11.95
MSRP:	\$14.95

- FEATURES:
- Prototypical painting and lettering
- AccuMate<sup>®</sup> couplers
- Roller-bearing or friction-bearing trucks where appropriate
- And more!





American Colloid – Bicentennial

Northern Pacific





Chicago & North Western



# **50' SINGLE DOOR BOX CAR** TRAINMAN®

### 1st QUARTER 2013 ARRIVAL

#### FEATURES:

- Diagonal panel roof
- Improved Dreadnaught ends
- 9' Youngstown Door
- 50-Ton friction-bearing trucks with Accumate® couplers
- Crisp painting and printing



Road Name/Road Numbers	Item #
Undecorated	38900
New Paint Schemes	
Santa Fe 11321, 11313	50 001 096-50 001 097
Erie Lackawanna 65273, 65270	50 001 098-50 001 099
Penn Central 151805, 151811	50 001 100-50 001 101
M-K-T 99200, 99109	50 001 102-50 001 103
Nacionales de Mexico 79947, 79952	50 001 104-50 001 105
Canadian National 794203, 794210	50 001 106-50 001 107
Undecorated MSRP:	\$12.95
MSRP:	\$17.95







Penn Central



Nacionales de Mexico



www.atlastrainman.com/NFreight/tmn50sdboxcar.htm

## TRAINMAN PLUS® 85' TRASH FLAT CAR

#### 1st QUARTER 2013 ARRIVAL



# **MSW 20' TRASH CONTAINER TRAINMAN®**

### 1st QUARTER 2013 ARRIVAL

#### FEATURES:

- Mounting pegs for 85' Trash Flat
- See-through forklift pockets
- Fire port on one side
- Prototypical paint schemes
- Molded chain detail

Perfect for use with our 85' Trash Flat Car featured on page 44 of this catalog!

For more information on trash containers, see the book Railborne Trash and Waste Containers of New Jersey by David Casdorph, available from Atlas. www.atlasrr.com/books/dc-trashcontainer.htm

Each set contains four assorted road numbers per road name.

Road Name/Road Numbers	Item #
New Paint Schemes	
AWIU Set #2 (Red Stripe)	50 001 079
ECCU Set #1	50 001 081
New Road Numbers	
DSEU Set #2	50 001 080
LWT Set #2	50 001 082
USWX Set #2	50 001 083
MSRP:	\$19.95



## TRAINMAN® THRALL 4750 COVERED HOPPER

### 1st QUARTER 2013 ARRIVAL

<u>Road Name/Road Numbers</u> Undecorated	Item # 50 000 027	FEATURES: • Weighted body
New Paint Schemes First Union Rail (Full Repaint) 828020, 828022, 828028, 828038	50 001 128-50 001 131	Equipped with AccuMate® Knuckle Couplers
Illinois Grain 60155, 60158, 60188, 60195	50 001 132-50 001 135	<ul> <li>Accurate painting and lettering</li> </ul>
Scoular 45275, 45282, 45290, 45294	50 001 136-50 001 139	
SSAM 87649, 87674, 87688, 87689	50 001 140-50 001 143	
Undecorated MSRP:	\$14.95	WEIGHTED
MSRP:	\$17.95	BODY!

